Decoding

Philipp Koehn

19 February 2015



Decoding



• We have a mathematical model for translation

$$p(\mathbf{e}|\mathbf{f})$$

 \bullet Task of decoding: find the translation e_{best} with highest probability

$$\mathbf{e}_{\text{best}} = \operatorname{argmax}_{\mathbf{e}} p(\mathbf{e}|\mathbf{f})$$

- Two types of error
 - the most probable translation is bad \rightarrow fix the model
 - search does not find the most probably translation \rightarrow fix the search
- Decoding is evaluated by search error, not quality of translations (although these are often correlated)



translation process



• Task: translate this sentence from German into English

er geht ja nicht nach hause



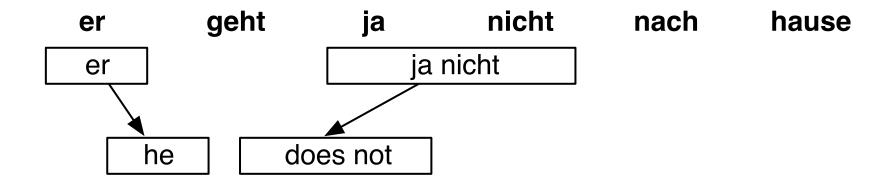
• Task: translate this sentence from German into English



• Pick phrase in input, translate



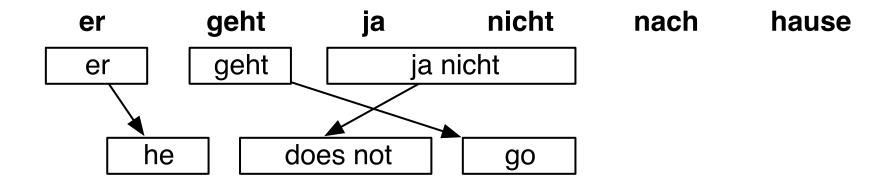
• Task: translate this sentence from German into English



- Pick phrase in input, translate
 - it is allowed to pick words out of sequence reordering
 - phrases may have multiple words: many-to-many translation



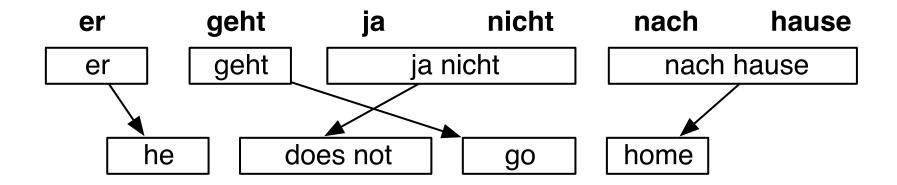
• Task: translate this sentence from German into English



• Pick phrase in input, translate



• Task: translate this sentence from German into English



• Pick phrase in input, translate

Computing Translation Probability



• Probabilistic model for phrase-based translation:

$$\mathbf{e_{best}} = \mathrm{argmax_e} \ \prod_{i=1}^{I} \phi(\bar{f_i}|\bar{e_i}) \ d(start_i - end_{i-1} - 1) \ p_{\mathrm{LM}}(\mathbf{e})$$

- Score is computed incrementally for each partial hypothesis
- Components

Phrase translation Picking phrase \bar{f}_i to be translated as a phrase \bar{e}_i

 \rightarrow look up score $\phi(\bar{f}_i|\bar{e}_i)$ from phrase translation table

Reordering Previous phrase ended in end_{i-1} , current phrase starts at $start_i$

 \rightarrow compute $d(start_i - end_{i-1} - 1)$

Language model For n-gram model, need to keep track of last n-1 words

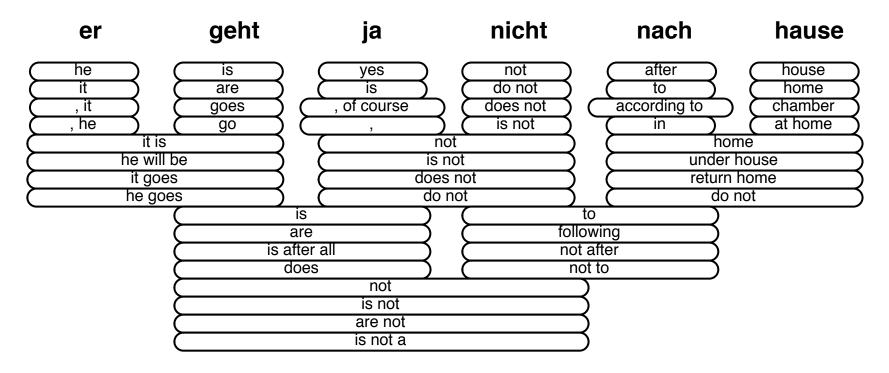
 \rightarrow compute score $p_{\mathsf{LM}}(w_i|w_{i-(n-1)},...,w_{i-1})$ for added words w_i



decoding process

Translation Options

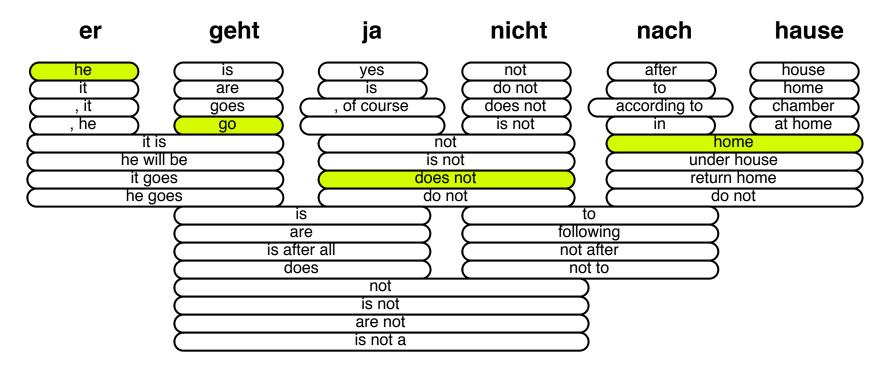




- Many translation options to choose from
 - in Europarl phrase table: 2727 matching phrase pairs for this sentence
 - by pruning to the top 20 per phrase, 202 translation options remain

Translation Options

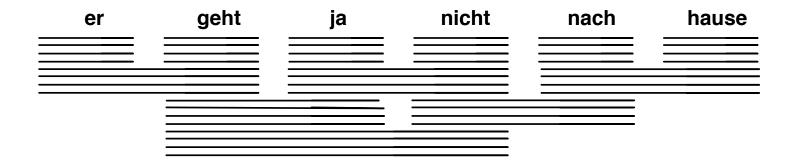




- The machine translation decoder does not know the right answer
 - picking the right translation options
 - arranging them in the right order
- → Search problem solved by heuristic beam search

Decoding: Precompute Translation Options 12





consult phrase translation table for all input phrases

Decoding: Start with Initial Hypothesis




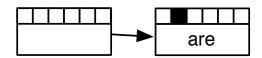
er 	geht	ja 	nicht	nach ———	hause

initial hypothesis: no input words covered, no output produced

Decoding: Hypothesis Expansion






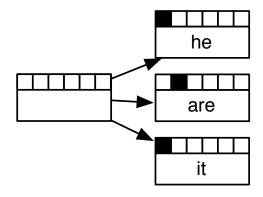


pick any translation option, create new hypothesis

Decoding: Hypothesis Expansion



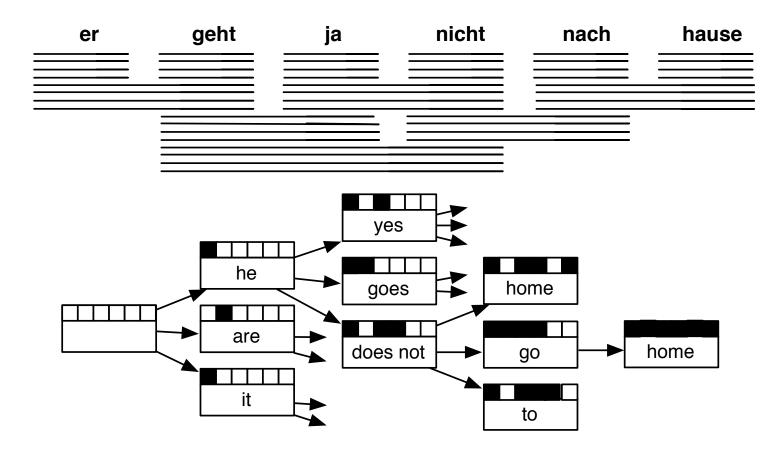




create hypotheses for all other translation options

Decoding: Hypothesis Expansion

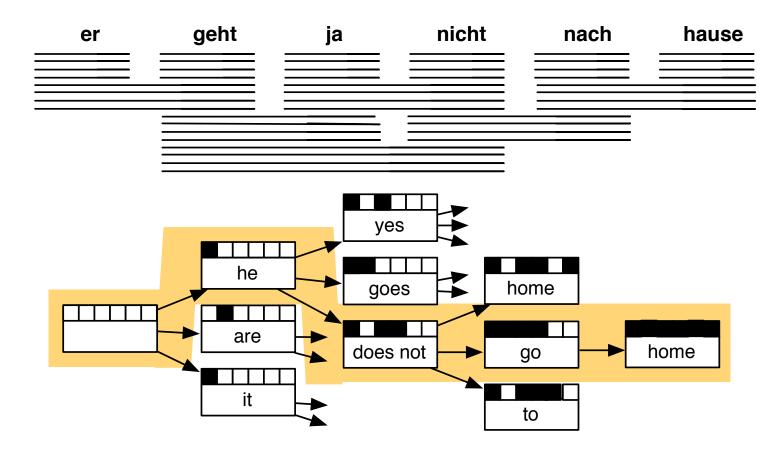




also create hypotheses from created partial hypothesis

Decoding: Find Best Path





backtrack from highest scoring complete hypothesis



dynamic programming

Computational Complexity

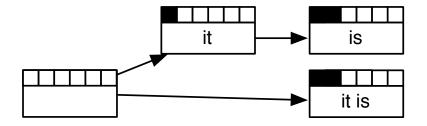


- The suggested process creates exponential number of hypothesis
- Machine translation decoding is NP-complete
- Reduction of search space:
 - recombination (risk-free)
 - pruning (risky)

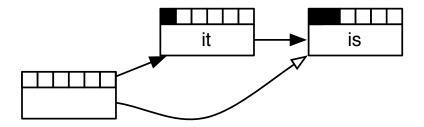
Recombination



- Two hypothesis paths lead to two matching hypotheses
 - same number of foreign words translated
 - same English words in the output
 - different scores



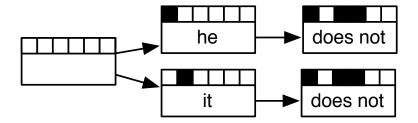
Worse hypothesis is dropped



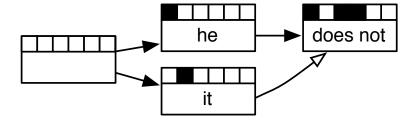
Recombination



- Two hypothesis paths lead to hypotheses indistinguishable in subsequent search
 - same number of foreign words translated
 - same last two English words in output (assuming trigram language model)
 - same last foreign word translated
 - different scores



Worse hypothesis is dropped



Restrictions on Recombination



- Translation model: Phrase translation independent from each other
 - → no restriction to hypothesis recombination
- Language model: Last n-1 words used as history in n-gram language model
 - \rightarrow recombined hypotheses must match in their last n-1 words
- **Reordering model:** Distance-based reordering model based on distance to end position of previous input phrase
 - → recombined hypotheses must have that same end position
- Other feature function may introduce additional restrictions



pruning

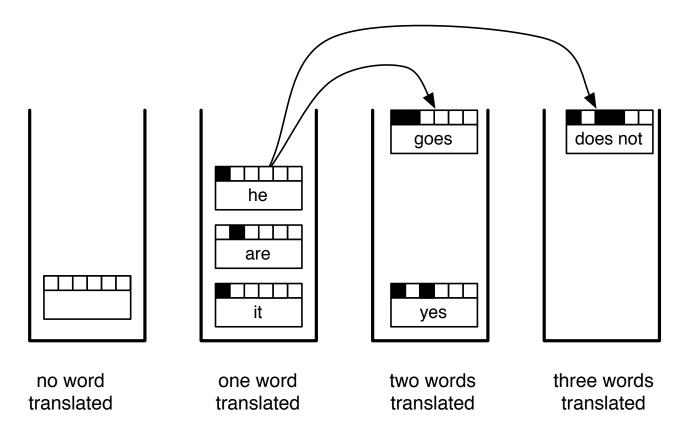
Pruning



- Recombination reduces search space, but not enough (we still have a NP complete problem on our hands)
- Pruning: remove bad hypotheses early
 - put comparable hypothesis into stacks
 (hypotheses that have translated same number of input words)
 - limit number of hypotheses in each stack

Stacks





- Hypothesis expansion in a stack decoder
 - translation option is applied to hypothesis
 - new hypothesis is dropped into a stack further down

Stack Decoding Algorithm



```
1: place empty hypothesis into stack 0
2: for all stacks 0...n - 1 do
     for all hypotheses in stack do
3:
        for all translation options do
4:
          if applicable then
5:
             create new hypothesis
6:
             place in stack
7:
             recombine with existing hypothesis if possible
8:
             prune stack if too big
9:
          end if
10:
        end for
11:
     end for
12:
13: end for
```

Pruning



- Pruning strategies
 - histogram pruning: keep at most k hypotheses in each stack
 - stack pruning: keep hypothesis with score $\alpha \times$ best score ($\alpha < 1$)
- Computational time complexity of decoding with histogram pruning

 $O(\max \text{ stack size} \times \text{ translation options} \times \text{ sentence length})$

• Number of translation options is linear with sentence length, hence:

 $O(\max \operatorname{stack size} \times \operatorname{sentence length}^2)$

• Quadratic complexity

Reordering Limits



- Limiting reordering to maximum reordering distance
- Typical reordering distance 5–8 words
 - depending on language pair
 - larger reordering limit hurts translation quality
- Reduces complexity to linear

 $O(\max \text{ stack size} \times \text{ sentence length})$

• Speed / quality trade-off by setting maximum stack size

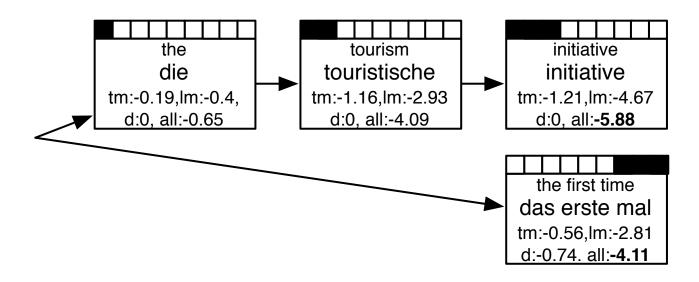


future cost estimation

Translating the Easy Part First?



the tourism initiative addresses this for the first time



both hypotheses translate 3 words worse hypothesis has better score

Estimating Future Cost

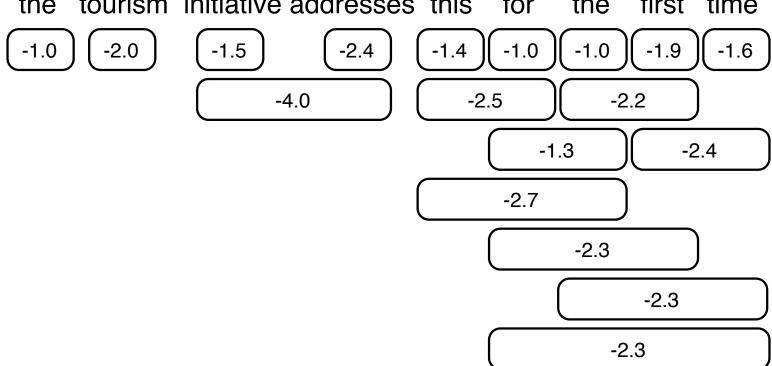


- Future cost estimate: how expensive is translation of rest of sentence?
- Optimistic: choose cheapest translation options
- Cost for each translation option
 - translation model: cost known
 - language model: output words known, but not context
 - \rightarrow estimate without context
 - reordering model: unknown, ignored for future cost estimation

Cost Estimates from Translation Options



the tourism initiative addresses this for the first time



cost of cheapest translation options for each input span (log-probabilities)

Cost Estimates for all Spans



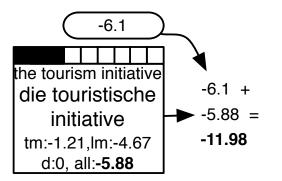
• Compute cost estimate for all contiguous spans by combining cheapest options

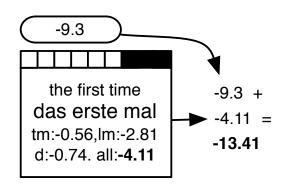
first	future cost estimate for n words (from first)									
word	1	2	3	4	5	6	7	8	9	
the	-1.0	-3.0	-4.5	-6.9	-8.3	-9.3	-9.6	-10.6	-10.6	
tourism	-2.0	-3.5	-5.9	-7.3	-8.3	-8.6	-9.6	-9.6		
initiative	-1.5	-3.9	-5.3	-6.3	-6.6	-7.6	-7.6		•	
addresses	-2.4	-3.8	-4.8	<i>-</i> 5.1	-6.1	-6.1				
this	-1.4	-2.4	-2.7	-3.7	-3.7					
for	-1.0	-1.3	-2.3	-2.3						
the	-1.0	-2.2	-2.3							
first	-1.9	-2.4		_						
time	-1.6		-							

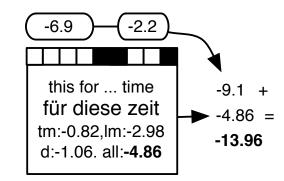
- Function words cheaper (the: -1.0) than content words (tourism -2.0)
- Common phrases cheaper (for the first time: -2.3) than unusual ones (tourism initiative addresses: -5.9)

Combining Score and Future Cost









- Hypothesis score and future cost estimate are combined for pruning
 - left hypothesis starts with hard part: the tourism initiative score: -5.88, future cost: -6.1 \rightarrow total cost -11.98
 - middle hypothesis starts with easiest part: the first time score: -4.11, future cost: -9.3 → total cost -13.41
 - right hypothesis picks easy parts: this for ... time score: -4.86, future cost: -9.1 \rightarrow total cost -13.96



cube pruning

Stack Decoding Algorithm




Exhaustive matching of hypotheses to applicable translations options
 → too much computation

```
1: place empty hypothesis into stack 0
2: for all stacks 0...n - 1 do
     for all hypotheses in stack do
3:
        for all translation options do
4:
          if applicable then
5:
            create new hypothesis
6:
            place in stack
7:
            recombine with existing hypothesis if possible
8:
            prune stack if too big
9:
          end if
10:
        end for
11:
     end for
12:
13: end for
```

Group Hypotheses and Options

Group hypotheses by coverage vector







— ...

• Group translation options by span

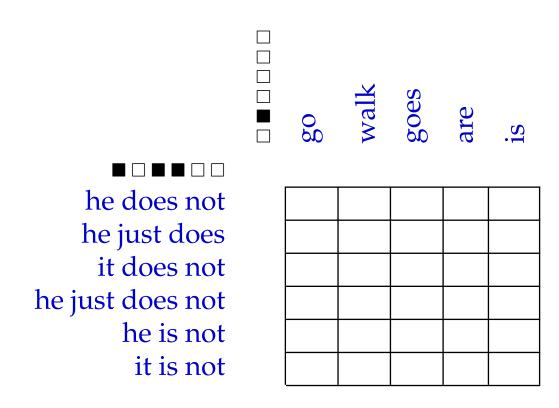


– ...

⇒ Loop over groups, check for applicability once for each pair of groups (not much gained so far)

All Hypotheses, All Options

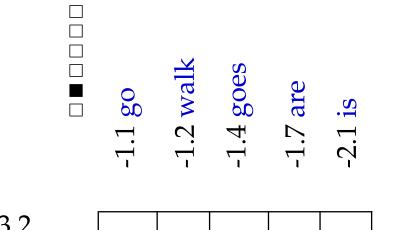




- Example: group with 6 hypotheses, group with 5 translation options
- Should we really create all 6×5 of them?

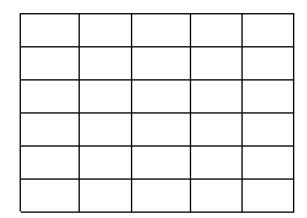
Rank by Score





he does not -3.2 he just does -3.5 it does not -4.1 he just does not -4.3 he is not -4.7

it is not -5.1



- Rank hypotheses by score so far
- Rank translation options by score estimate

Expected Score of New Hypothesis



-1.0 go -1.2 walk -1.7 are -2.1 is

he does not -3.2 he just does -3.5

it does not -4.1

he just does not -4.3

he is not -4.7

-4.2	-4.4	-4.6	-4.9	-5.3
-4.5	-4.7	-4.9	-5.2	-5.6
-5.1	-5.3	-5.5	-5.8	-6.2
-5.3	-5.5	-5.7	-6.0	-6.4
-5.7	-5.9	-6.1	-6.4	-6.8
-6.1	-6.3	-6.5	-6.8	-7.2

- Expected score: hypothesis score + translation option score
- Real score will be different, since language model score depends on context

Only Compute Half





he does not -3.2 he just does -3.5

it does not -4.1

he just does not -4.3

he is not -4.7

-4.2	-4.4	-4.6	-4.9	-5.3
-4.5	-4.7	-4.9	-5.2	-5.6
-5.1	-5.3	-5.5	-5.8	-6.2
-5.3	-5.5	-5.7	-6.0	-6.4
-5.7	-5.9	-6.1	-6.4	-6.8
-6.1	-6.3	-6.5	-6.8	-7.2

- If we want to save computational cost, we could decide to only compute some
- One way to do this: based on expected score

Cube Pruning



-1.0 go -1.2 walk -1.4 goes -1.7 are -2.1 is

he does not -3.2

he just does -3.5

it does not -4.1

he just does not -4.3

he is not -4.7

-3.9	-4.4	-4.6	-4.9	-5.3
-4.5	-4.7	-4.9	-5.2	-5.6
-5.1	-5.3	-5.5	-5.8	-6.2
-5.3	-5.5	-5.7	-6.0	-6.4
-5.7	-5.9	-6.1	-6.4	-6.8
-6.1	-6.3	-6.5	-6.8	-7.2

- Start with best hypothesis, best translation option
- Create new hypothesis (actual score becomes available)

Cube Pruning (2)





he does not -3.2

he just does -3.5

it does not -4.1

he just does not -4.3

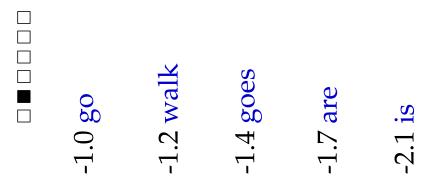
he is not -4.7

-3.9	-4.1	-4.6	-4.9	-5.3
-4.3	-4.7	-4.9	-5.2	-5.6
-5.1	-5.3	-5.5	-5.8	-6.2
-5.3	-5.5	-5.7	-6.0	-6.4
-5.7	-5.9	-6.1	-6.4	-6.8
-6.1	-6.3	-6.5	-6.8	-7.2

- Commit it to the stack
- Create its neighbors

Cube Pruning (3)





he does not -3.2

he just does -3.5

it does not -4.1

he just does not -4.3

he is not -4.7

-3.9	-4.1	-4.7	-4.9	-5.3
-4.3	-4.4	-4.9	-5.2	-5.6
-5.1	-5.3	-5.5	-5.8	-6.2
-5.3	-5.5	-5.7	-6.0	-6.4
-5.7	-5.9	-6.1	-6.4	-6.8
-6.1	-6.3	-6.5	-6.8	-7.2

- Commit best neighbor to the stack
- Create its neighbors in turn

Cube Pruning (4)



-1.0 go -1.2 walk -1.7 are -2.1 is

he does not -3.2 he just does -3.5 it does not -4.1 he just does not -4.3

it is not -5.1

he is not -4.7

-3.9	-4.1	-4.7	-4.9	-5.3
-4.3	-4.4	-4.9	-5.2	-5.6
-4.0	-5.3	-5.5	-5.8	-6.2
-5.3	-5.5	-5.7	-6.0	-6.4
-5.7	-5.9	-6.1	-6.4	-6.8
-6.1	-6.3	-6.5	-6.8	-7.2

- Keep doing this for a specific number of hypothesis
- Different hypothesis / translation options groups compete as well



heafield pruning

Heafield Pruning



• Main idea

- a lot of hypotheses share suffixes
- a lot of translation options share prefixes
- combining
 - * the last word of a hypothesis
 - * the first word of a translation options may already indicate if we should pursue further

Method

- organize hypotheses by suffix tree
- organize translation options by prefix tree
- process priority queue based on pairs of nodes in these trees

Example



Hypotheses with 2 words translated

- -2.1 a big country
- -2.2 large countries
- -2.7 the big countries
- -2.8 a large country
- -2.9 the big country
- -3.1 a big nation

Translation options for a source span

- -1.1 does not waver
- -1.5 do not waver
- -1.7 wavers not
- -1.9 does not hesitate
- -2.1 does rarely waver

Encode in Suffix and Prefix Trees

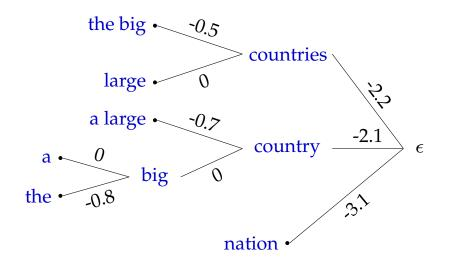


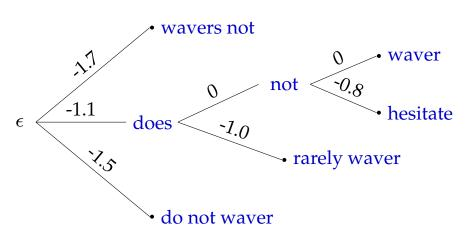
Hypotheses with 2 words translated

- -2.1 a big country
- -2.2 large countries
- -2.7 the big countries
- -2.8 a large country
- -2.9 the big country
- -3.1 a big nation

Translation options for a source span

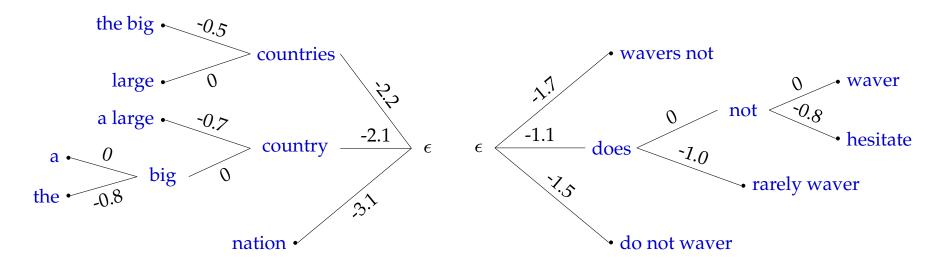
- -1.1 does not waver
- -1.5 do not waver
- -1.7 wavers not
- -1.9 does not hesitate
- -2.1 does rarely waver





Set up Priority Queue

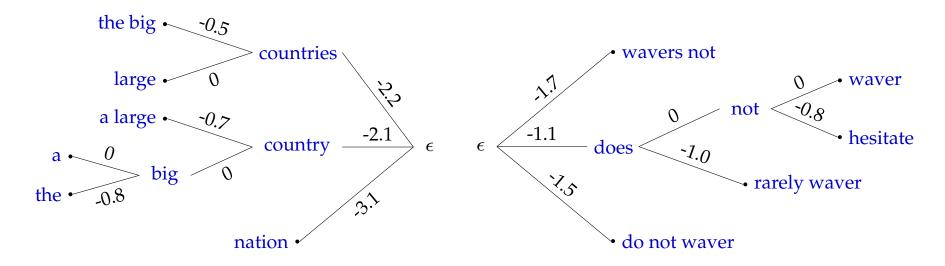




- Priority queue
 - (ϵ, ϵ) , score: -3.2 (-2.1 + -1.1)

Pop off First Item

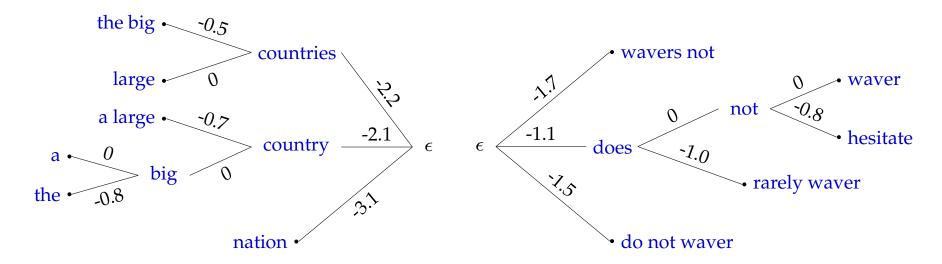




- Priority queue
 - (ϵ, ϵ) , score: -3.2 (-2.1 + -1.1)
- Pop off: (ϵ, ϵ)
- Expand left (hypothesis): best is country
- Add new items
 - (country, ϵ), score: -3.2 (-2.1 + -1.1)
 - $(\epsilon[1+],\epsilon)$, score: -3.3 (-2.2 + -1.1)

Pop off Second Item

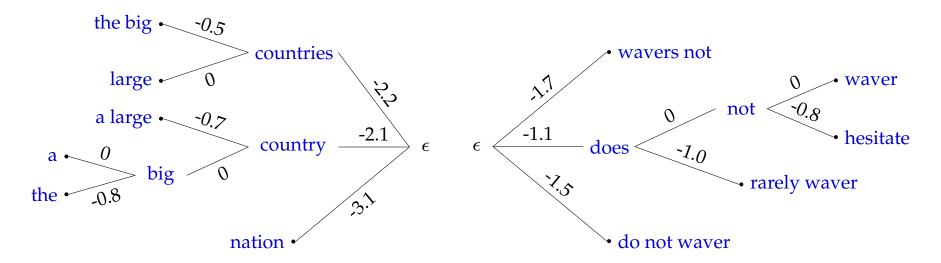




- Priority queue
 - (country, ϵ), score: -3.2 (-2.1 + -1.1)
 - $(\epsilon[1+],\epsilon)$, score: -3.3 (-2.2 + -1.1)
- Pop off: (country, ϵ)
- Expand left (translation option): best is does
- Update language model probability estimate $\log \frac{p(\text{does}|\text{country})}{p(\text{does})} = +0.2$
- Add new items
 - (country, does), score: -3.0(-2.1 + -1.1 + +0.2)
 - (country, ϵ [1+]), score: -3.6 (-2.1 + -1.5)

Pop off Next Item

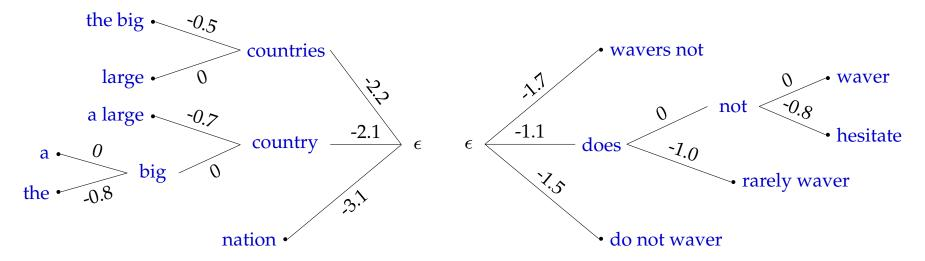




- Priority queue
 - (country, does), score: -3.0(-2.1 + -1.1 + +0.2)
 - $(\epsilon[1+],\epsilon)$, score: -3.3 (-2.2 + -1.1)
 - (country, ϵ [1+]), score: -3.6 (-2.1 + -1.5)
- Pop off: (country,does)
- Expand left (hypothesis): best is big
- Update language model probability estimate $\log \frac{p(\text{does}|\text{big country})}{p(\text{does}|\text{country})} = +0.1$
- Add new items
 - (big country, does), score: -2.9(-2.1 + -1.1 + +0.2 + +0.1)
 - (country[1+],does), score: -3.7(-2.1 + -1.1 + +0.2 + -0.7)

Continue...





• Priority queue

- (big country, does), score: -2.9(-2.1 + -1.1 + +0.2 + +0.1)
- $(\epsilon[1+],\epsilon)$, score: -3.3 (-2.2 + -1.1)
- (country, ϵ [1+]), score: -3.6 (-2.1 + -1.5)
- (country[1+],does), score: -3.7(-2.1 + -1.1 + +0.2 + -0.7)

• And so on...

- once a full combination is completed (a big country, does not waver), add it to the stack
- badly matching updates will push items down the priority queue e.g., $\log \frac{p(\text{does}|\text{countries})}{p(\text{does})} = -2.1$

Performance



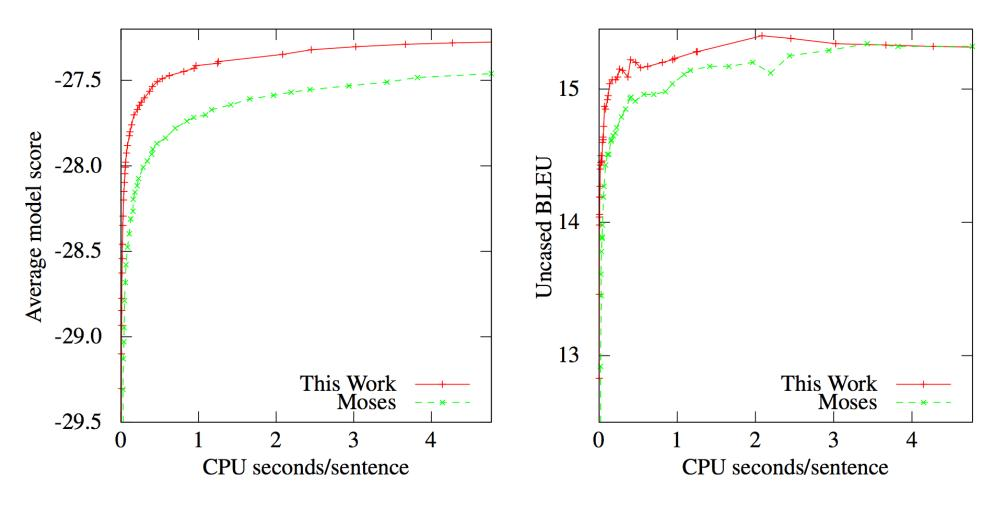


Figure 4: Performance of our decoder and Moses for various stack sizes k.



other decoding algorithms

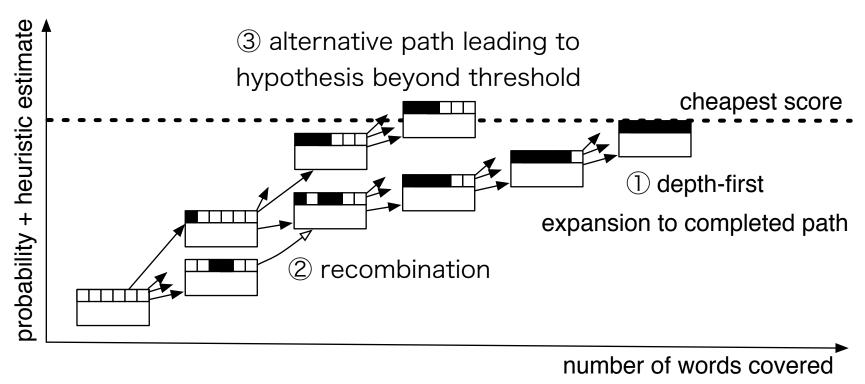
Other Decoding Algorithms



- A* search
- Greedy hill-climbing
- Using finite state transducers (standard toolkits)

A* Search





- Uses *admissible* future cost heuristic: never overestimates cost
- Translation agenda: create hypothesis with lowest score + heuristic cost
- Done, when complete hypothesis created

Greedy Hill-Climbing



- Create one complete hypothesis with depth-first search (or other means)
- Search for better hypotheses by applying change operators
 - change the translation of a word or phrase
 - combine the translation of two words into a phrase
 - split up the translation of a phrase into two smaller phrase translations
 - move parts of the output into a different position
 - swap parts of the output with the output at a different part of the sentence
- Terminates if no operator application produces a better translation

Summary



- Translation process: produce output left to right
- Translation options
- Decoding by hypothesis expansion
- Reducing search space
 - recombination
 - pruning (requires future cost estimate)
- Other decoding algorithms